Defended versus undefended home range size of carnivores, ungulates and primates

J.W.A. Grant¹, C.A. Chapman², and K.S. Richardson¹

¹ Department of Biology, Concordia University, 1455 de Maisonneuve Boulevard West, Montreal, Quebec, H3G 1M8, Canada
² Department of Anthropology, Peabody Museum, Harvard University, Cambridge, MA 02138, USA

Received June 24, 1991 / Accepted May 10, 1992

Summary. We tested the hypothesis that undefended home ranges are larger than defended home ranges using data collected from the literature for three groups of mammals. A matched-pairs analysis of populations within species or species within genera showed that undefended home ranges were larger than defended home ranges for carnivores and male ungulates, but not for primates. Primates may have been an exception because they violated a key assumption of the hypothesis, that defence costs increase with the size of the defended area. Undefended home ranges for carnivores for carnivores and male ungulates, respectively. Whether or not a home range is defended is an important source of variation that should be included in future studies of home range size.

Introduction

The area that an animal occupies must be large enough to provide an adequate supply of resources. This presumably explains why home range size increases with either body size or metabolic requirements of the residents of the home range in a wide variety of taxa (mammals, McNab 1963; Clutton-Brock and Harvey 1977; Harestad and Bunnell 1979; Gittleman and Harvey 1982; birds, Armstrong 1965; Schoener 1968; lizards. Turner et al. 1969; fish, Grant and Kramer 1990). After body size or metabolic requirements, diet has been recognized in virtually all studies as the most important factor influencing home range size. Carnivorous animals typically have larger home ranges than omnivores or herbivores of a similar size (Schoener 1968; Harestad and Bunnell 1979; Gittleman and Harvey 1982; Mace et al. 1983).

The influence of defence behaviour on home range size has been largely ignored, despite good theoretical reasons to believe that the amount of space required by an animal will depend on how that space is used. Models of optimal territory size assume that the costs of defence increase as territory area increases (e.g. Hixon 1980; Schoener 1983, 1987) because residents of large territories spend more energy patrolling, encounter and expel more intruders, and travel farther to expel each intruder, than residents of small territories. Hence, all else being equal, a cost-of-defence argument predicts that undefended home ranges will be larger than defended home ranges.

An undefended home range can be used by other individuals. An animal can reduce the number of resource competitors on its range by defence (e.g. Cheney 1987), and hence increase the yield of resource per unit area per individual (e.g. Gill and Wolf 1975; Stamps 1984; Stamps and Eason 1989). Thus, a defended range can potentially be smaller than an undefended range and yet provide the same amount of resource per individual. Although others have proposed that undefended home ranges are larger than territories (e.g. Alcock 1975; Wilson 1975; Mitani and Rodman 1979; Mace et al. 1983), we are not aware of any general test of the hypothesis.

The first goal of our study, therefore, was to test the hypothesis that undefended home ranges are larger than defended home ranges. We used literature data for carnivores, male ungulates and primates because these groups of mammals have been well studied and exhibit remarkable intraspecific variation in whether or not they defend their home range (see Table 2.4 of Lott 1991). To test the hypothesis, we used a matched-pairs analysis of populations within species or species within genera because of its statistical power and its ability to control for phylogenetic effects (see Pagel and Harvey 1988: 431–432). The second goal of our study was to determine the importance of defence behaviour, whether or not a home range is defended, as a predictor of home range size. Definitions. A home range is usually defined as the area used by an individual (in solitary species) or group during its normal dayto-day activities (e.g. Gittleman and Harvey 1982). Home range size can be calculated in a variety of ways. However, most authors in our study used a version of the minimum polygon technique (Schoener 1981) in which the smallest polygon that includes either all or 95% of the observations is taken as the home range. A defended home range (territory) was defined as an area occupied more or less exclusively by means of overt expulsion of intruders (see Wilson 1975). However, non-overlap of home ranges was not taken as sufficient evidence of defence.

There was not sufficient information to score the population or species for defence in many studies, particularly carnivores. Many animals occupying non-overlapping home ranges advertize their presence by scent-marking or vocalizing. Without some observations of active expulsion of conspecifics we scored these cases as undefined and excluded them from the analysis. "No defence" was defined as overlapping home ranges with no evidence of defence and some evidence of tolerance towards intruders.

Paired analysis. Defence of a home range is a property of the individual or group occupying a range but is often defined at the population level in the literature. We searched the literature for species (or genera) in which some populations (or species) defended their range and some did not. We began our literature search by referring to general reviews: Lott (1984, 1991) for mammals in general; Sandell (1989) for carnivores; Geist and Walther (1974), Leuthold (1977), Owen-Smith (1977), and Gosling (1986) for ungulates; and Cheney (1987) for primates. We contrasted individuals or groups in populations that defended their range with those from spatially distinct populations where there was no defence. We did not compare individuals of different age or sex classes because our goal was to compare the home range size of similar individuals that differed in their defence behaviour, presumably because of different environmental conditions. If there was no intraspecific variability in defence behaviour, we compared species within genera

Ungulates were a special case because we compared the size of defended versus undefended home ranges of males only during the reproductive season. To make the comparison as meaningful as possible, we included only "all-purpose" (type A of Wilson 1975) territories which provided space for courtship, mating, and food for the male and the female (while on the territory). Hence, lek territories were excluded from the analysis. The size of the social group was defined as one if the male wandered alone to encounter females or if it defended a territory through which females wandered. If males followed a single harem or defended a territory around a harem, then the group size was the number of females and offspring plus one.

Some of the carnivores and many male ungulates did not occupy their measured home range all year long. Because tenure on a home range could influence home range size, we included it as a covariate in some analyses (see below). We did not record tenure for primates because virtually all occupied permanent home ranges.

We followed the taxonomy of Leuthold (1977) for ungulates and included the orders Proboscidea, Perissodactyla and Artiodactyla. We followed the taxonomy of Cheney (1987) and Smuts et al. (1987) for primates and Gittleman (1989) for carnivores.

For each pair of defended and undefended ranges (i.e. populations within species or species within genera), we collected or calculated the following data from the literature.

1. Home range size (km^2) . We used the mean home range size reported in original studies. If several populations were studied, we used the mean of the population means. For intrageneric comparisons, we calculated the mean of species means.

2. Body mass (kg). Average male and female mass for each species were taken from general sources whenever possible. Following

Clutton-Brock and Harvey (1977), the mass of juveniles was assumed to be half the adult mass.

3. Size of the social group. The mean number of animals that normally associated together and occupied the same range was taken from original studies.

4. Group composition. The number of adult males, adult females and juveniles in a group was recorded from original studies. Means for populations or species were calculated if needed. If group composition was unknown, we assumed an adult male:adult female:juvenile ratio of 1:1:2, following Clutton-Brock and Harvey (1977).

5. Group mass (kg). The total mass of the group that occupied the home range was calculated using body mass, group size and group composition data.

6. Tenure (months). The duration for which a measured home range was used. This varied from 0.9 for some breeding home ranges of male ungulates to 12 for permanently occupied home ranges.

7. Diet. Diet was quantified for carnivores as the percentage of flesh in the diet for carnivores, taken from Gittleman and Harvey (1982), and for primates as the percentages of leaves in the diet, taken from original sources.

8. Index of defendability (D). We calculated Mitani and Rodman's (1979) index of mobility for primates because it was related to whether or not a home range was defended in their study. D was calculated as:

 $D = d/(4A/\pi)^{0.5}$

where d = day range length in km and A = home range size in km².

Descriptive analyses. We used the largest data set available for each group to determine the importance of defence behaviour as a predictor of home range size in relation to other important factors like group mass and diet. We assumed that whether or not a home range is defended is a behavioural decision influenced by ecological factors rather than phylogeny. Our assumption is supported by a nested analysis of variance which showed that most of the variation in defence behaviour (see Appendix) occurred at the population within species level (carnivores -94%; ungulates -68%; primates -82%). Hence we did not use a formal comparative analysis (see Harvey and Pagel 1991). However, because diet and body mass are both potentially influenced by phylogeny, we used a nested analysis of variance to identify the appropriate taxonomic level for analysis.

We used at most two data points per genus for carnivores and primates, one each for defended and undefended home ranges, becuase much of the variance in home range size, group mass and diet was at the genus level or below (carnivores – 55, 42 and 46%, respectively; primates – 46, 13 and 73%, respectively). We used one data point per species for ungulates because 50 and 34% of the variance in home range size and group mass occurred at the species level or below. We randomly deleted one observation for those species of ungulates that both defended and did not defend their home range. We used model I regression to relate home range size to group mass because we were primarily interested in controlling for the effects of mass rather than in estimating the slope of the relationship (see Harvey and Pagel 1991, p. 181).

Results

Carnivores

We found 11 species (or genera) in which some populations (or species) defended their home range and some did not (Appendix). Undefended home ranges were larger than defended home ranges in 10 of 11 cases

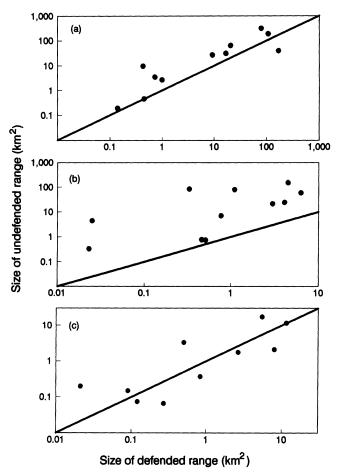


Fig. 1a-c. Paired analysis of the size of undefended and defended home ranges of populations within species or species within genera of a carnivores, b male ungulates, and c primates. The 1:1 line is shown in each

(Fig. 1a; paired t=2.51, P=0.031). This difference occurred despite the fact that group mass on undefended home ranges was less than group mass on defended ranges (paired t=3.05, P=0.012). There was no difference in tenure (P=0.34) between home ranges that were defended or not.

To control statistically for the effect of group mass, we calculated the residuals from a regression of home range size vs. group mass (Fig. 2). Now the paired analysis was even stronger; on average, undefended ranges were 4.5 times larger than defended ranges (paired t = 5.19, P = 0.0004).

To quantify the importance of defence behaviour as a predictor of home range size, we included it in a multiple regression along with group mass and diet (the percentage of flesh in the diet). We included data for 27 species (Appendix) which represented 22 data points when analyzed at the generic level. Home range size increased with group mass (Fig. 3) and the percentage of flesh in the diet, and undefended home ranges were 5.4 times larger than defended ranges (Fig. 3). Group mass was the best predictor of home range size, followed by defence behaviour and diet (Table 1).

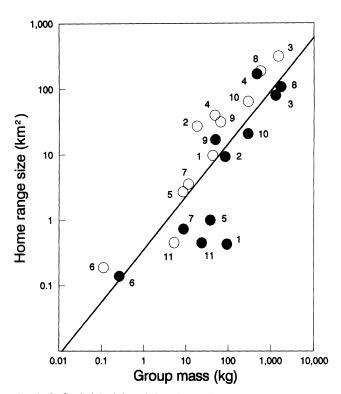


Fig. 2. Defended (solid circles) and undefended (open circles) home range size of carnivores from Fig. 1a in relation to group mass. A paired analysis of the residuals from the least-squares regression $(\log_{10} Y = 0.808 \log_{10} X - 0.443, r^2 = 0.696)$ showed that undefended home ranges are larger than defended home ranges (t = 5.19, P = 0.0004). The numbers refer to the following taxa: t = Canis aureus, 2 = C. latrans, 3 = Crocuta crocuta, 4 = Hyaena brunnea, 5 = Melesmeles, 6 = Mustela erminea/nivalis, 7 = Otocyon megalotis, 8 = Pathera leo, <math>9 = P. pardus/onca, 10 = P. tigris, 11 = Vulpes vulpes

Male ungulates

We found 11 species (or genera) in which males of some populations (or species) defended their home range during the breeding season whereas in others they did not (Appendix). Undefended home ranges were, on average, 15.6 times larger than defended ranges (Fig. 1b; paired t=5.32, P=0.0003). This difference could not be attributed to differences in group mass (P=0.85) or how long males occupied their range (P=0.12; defended mean = 9.2 months, undefended mean = 7.2 months).

To quantify the importance of defence behaviour as a predictor of home range size, we included it in a multiple regression along with group mass. We could not find an objective measure of diet for ungulates, so diet was not included in the analysis. We found data for 55 species (Appendix). Home range size increased with group mass and undefended ranges were 15.2 times larger than defended home ranges (Fig. 4). The most surprising result was that defence behaviour was a better predictor of home range size than group mass (Table 1 b).

It was also apparent from Fig. 4 that group mass was smaller on defended (mean = 121 kg) than on undefended (mean = 788 kg) home ranges (t=3.37, P= 0.0008). Differences in body mass (t=3.37, P<0.0014)

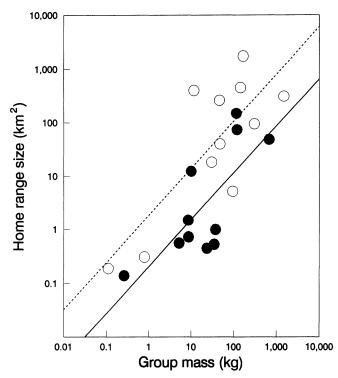


Fig. 3. Analysis of covariance of home range size of carnivore genera in relation to group mass and whether or not the range is defended (*solid circles* and *solid line*: $\log_{10} Y = 0.877 \log_{10} X - 0.687$) or not (*open circles* and *broken line*: $\log_{10} Y = 0.877 \log_{10} X + 0.271$)

Table 1. Group mass, diet and defence behaviour (whether a home range is defended or not) as predictor variables of home range size

Independent variable	F and P values ¹	Explained variation (%) ²		
(a) Carnivores $(n=19)$				
Group mass (kg)	55.7, <i>P</i> < 0.0001	66.6		
Defence behaviour	8.0, P = 0.021	9.6		
Flesh in diet (%)	4.9, P = 0.043	5.9		
(b) Male ungulates $(n =$	55)			
Defence behaviour	25.4, <i>P</i> < 0.0001	49.9		
Group mass (kg)	22.4, P<0.0001	15.1		
(c) Primates $(n=29)$				
Group mass (kg)	83.0, <i>P</i> < 0.0001	57.0		
Leaves in diet (%)	22.1, P<0.0001	19.6		
Defence behaviour	0.85, P = 0.37	0.8		

¹ Partial *F*-values when the independent variable was entered last into the regression model

² The independent variables were entered into the multiple regression in the order listed

rather than differences in group size (t=1.89, P=0.071)accounted for this result. Though unexpected, this result quantitatively confirms Jarman's (1974, see also Owen-Smith 1988) qualitative observation that smaller antelopes defend food resources whereas larger antelopes do not. This relationship may be related to diet because

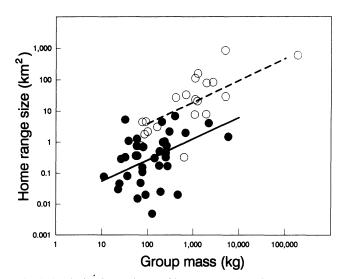


Fig. 4. Analysis of covariance of home range size of male ungulates in relation to group mass and whether the range is defended (*solid circles* and *solid line*: $\log_{10} Y = 0.692 \log_{10} X - 1.966$) or not (*open circles* and *broken line*: $\log_{10} Y = 0.692 \log_{10} X - 0.783$)

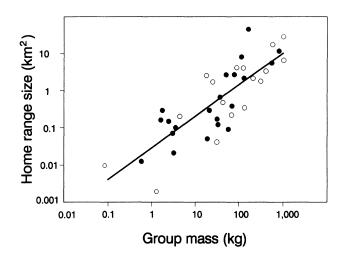


Fig. 5. Analysis of covariance of home range size of primate genera plotted against mass of the group inhabiting the range. There was no significant difference in the slopes (P=0.98) or intercepts (P=0.70) for defended (*solid circles*) or undefended (*open circles*) home ranges, so a Model I regression for the complete data set is shown ($\log_{10} Y=0.85 \log_{10} X-1.55$, $r^2=0.67$, n=38, P<0.0001, SE(b) = 0.182)

small species feed selectively on discrete food items, whereas large species feed unselectively on dispersed food (Jarman 1974).

Primates

We found 10 species (or genera) in which some populations (or species) defended their home range and some did not (Appendix). Defended and undefended home ranges did not differ significantly in size (Fig. 1c; paired t=0.33, P=0.75).

To confirm this finding in a larger data set, we found home range size data for 72 cases (Appendix) which

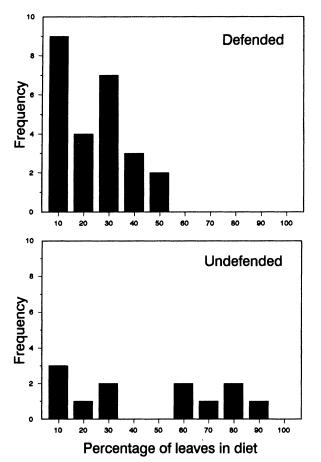


Fig. 6. The percentage of leaves in the diet in relation to defence of a home range in 29 genera of primates

represented 38 data points when combined at the genus level. Home range size increased with group mass (F= 68.41, df=1, 35, P<0.0001, ANCOVA), but there was no difference in the slopes (P=0.98) or intercepts (P= 0.70) between troops that defended or did not defend their home range (Fig. 5). The data for primates, therefore, were not consistent with the hypothesis that undefended ranges are larger than defended ranges, suggesting that factors other than space alone were important in influencing the decision of whether or not to defend the home range.

Diet and mobility potentially influence home range size and defence in primates. Folivores have smaller home ranges than frugivores or insectivores (Clutton-Brock and Harvey 1977). The same trend occurred in our data set; the correlation between the percentage of leaves in the diet (arcsine, square-root transformed) and home range size was negative, after controlling for the effect of group mass (partial r = -0.676, n = 29, P < -0.6760.0001). If diet influences the decision of whether or not to defend only via its influence on home range size, then primates that defend their range will have a higher percentage of leaves in their diet than those that do not defend. In fact, our data showed the opposite trend: leaves made up a lower percentage of the diet of those that defended (mean = 16.7, n = 17) than those that did not defend (mean = 40.3, n = 12) their home range (Fig. 6; t=2.47, P=0.020). This same trend occurred in the paired analysis; leaves composed 28.6% of the diet of primates that defended their range and 44.9% of the diet of primates that did not defend their range (paired t=2.77, n=6, P=0.0395).

Mitani and Rodman (1979) suggested that the decision to defend a range was influenced primarily by mobility of the troop. They quantified mobility using an index (D, see methods), and demonstrated a positive association between mobility and defence. In our data set, species that defended (mean=2.10, n=26) their range had higher values of D than those that did not defend (mean=1.29, n=19, Mann-Whitney test, P=0.054), but the difference was less than in Mitani and Rodman's (1979) study. Values of D did not differ significantly in the paired analysis (defended=1.55, undefended=1.35, paired t=0.47, n=6, P=0.66).

In a multiple regression analysis, group mass was the best predictor of home range size, followed by diet (Table 1 c). Mobility (day range length) was not included in this analysis because of missing data. However, when included in a multiple regression with group mass, diet and defence behaviour, mobility was the least important predictor, explaining only 1.2% of the variation in home range size (n=20, P=0.38).

Discussion

The paired analysis of carnivores and male ungulates provides the first general support for the hypothesis that undefended home ranges are larger than defended home ranges. The carnivore data in particular suggested that defended home ranges occur in areas of high resource abundance, because defended home ranges were not only smaller but supported a larger group of individuals than were found on undefended home ranges.

The paired analysis of primate data did not support the hypothesis or Cheney's (1987) conclusion, from a qualitative analysis, that undefended home ranges are larger than defended home ranges. A key assumption of the hypothesis, that defence costs increase with home range size, may have been violated for primates because of the effects of diet on mobility. Primates that feed primarily on fruit and insects are mobile (Mitani and Rodman 1979) and have large home ranges, presumably because the distribution of their food is patchy in space and time (Clutton-Brock and Harvey 1977). Hence, there may be little additional cost for such mobile primates to monitor and defend boundaries, as suggested by Mitani and Rodman (1979). Even though folivores have small home ranges, their lack of mobility (Mitani and Rodman 1979) apparently makes the extra costs of defence prohibitive. In addition to its effect via mobility, diet may also have a direct influence on the decision to defend the home range. Leaves may not be a very depressible food resource (sensu Charnov et al. 1976; Isbell 1991), so the benefits of excluding competitors may be lower for folivores than for frugivores or insectivores. Further testing with other groups of mammals and other animals in general will be required to

determine whether primates prove to be an isolated exception to a general finding.

Our results may have implications for testing resource defence theory in the wild. The economic defendability of a resource is thought to be influenced by the spatial and temporal distribution of those resources (Brown 1964; Emlen and Oring 1977; Warner 1980). Unfortunately, resource distribution is notoriously difficult to measure, so there have been few quantitative tests of resource defence theory in the field. We suggest that home range size can be used as a surrogate measure for resource distribution, because an animal's response to the distribution of resources in its environment will be reflected by its movements (Mitani and Rodman 1979; Waser and Wiley 1979). For example, an economically defendable resource should be dense, spatially clumped, spatially predictable and temporally dispersed (Warner 1980; Grant in press). These same conditions should allow an animal to restrict its movements to a small home range. Because home range size is easier to measure than resource distribution, it may be a useful predictor of whether or not an animal will defend its range in the wild. This is not a trivial prediction because home range size is often easier to measure than defence behaviour, particularly in noctural animals or animals with large home ranges.

Our descriptive analysis has implications for allometric studies of home range size in general. Undefended home ranges were 5.4 and 15.2 times larger than defended home ranges in carnivores and male ungulates, respectively. Defence behaviour was the best predictor of home range size in male ungulates and was a better predictor of home range size than diet in carnivores. This is an important source of variation that has been largely ignored in studies of home range size to date. Defence behaviour should be included as a variable in future studies of home range size, in addition to other important variables like body size, metabolic requirements and diet.

Acknowledgements. This research was supported by an operating grant from the Natural Sciences and Engineering Research Council of Canada to JWAG. JWAG was supported by a university research fellowship from NSERC and CAC was supported by a postdoctoral fellowship from NSERC. We thank D. Kramer, H. Lair, M. Pagel and two anonymous referees for reading and improving an earlier version of this manuscript, and E. Grant for helpful discussions about the data set.

References

- Alcock J (1975) Animal behavior. Sinauer, Sunderland
- Aldrich-Blake FPG, Bunn TK, Dunbar RIM, Headley PM (1971) Observations on baboons, *Papio anubis*, in an arid region of Ethiopia. Folia Primatol 15:1–35
- Altmann SA, Altmann J (1970) Baboon ecology. University of Chicago Press, Chicago
- Amstrup SC, Beecham J (1976) Activity patterns of radio-collared black bears in Idaho. J Wildl Manage 40:340–348
- Anderson CM (1981) Intertroop relations of chacma baboons (*Papio ursinus*). Int J Primatol 2:285-310
- Anderson JL (1980) The social organization and aspects of behaviour of the nyala *Tragelaphus angasi* Gray, 1849. Z Säugetierk 45:90-123

- Armstrong JT (1965) Breeding home range in the nighthawk and other birds; its evolutionary and ecological significance. Ecology 46:619–629
- Ballenberghe V van, Peek JM (1971) Radiotelemetry studies of moose in northeastern Minnesota. J Wildl Manage 35:63-71
- Bekoff M, Wells MC (1986) Social ecology and behavior of coyotes. Adv Study Behav 16:251–338
- Berger J (1977) Organizational systems and dominance in feral horses in the Grand Canyon. Behav Ecol Sociobiol 2:131-146
- Bertram BCR (1982) Leopard ecology as studied by radio tracking. Symp Zool Soc Lond 49:341–352
- Breader SK (1987) Lorises, bushbabies, and tarsiers: diverse societies in solitary foragers. In: Smuts BB, Cheney DL, Seyfarth RM, Wrangham RW, Struhsaker TT (eds) Primate societies. University of Chicago Press, Chicago, pp 11–24
- Bromley PT (1969) Territoriality in pronghorn bucks on the National Bison Range, Moiese, Montana. J Mammal 50:81-89
- Brown JL (1964) The evolution of diversity in avian territorial systems. Wilson Bull 76:160–169
- Budnitz N, Dainis K (1975) Lemur catta: ecology and behavior. In: Tattersall I, Sussman RW (eds) Lemur biology. Plenum Press, New York, pp 219–235
- Calkins D, Lent PC (1975) Territoriality and mating behavior in Prince William Sound sea otters. J Mammal 56:528-529
- Caro TM, Collins DA (1986) Male cheetahs of the Serengeti. Nat Geog Res 2:75-86
- Caro TM, Collins DA (1987) Ecological characteristics of territories of male cheetahs (Acinonyx jubatus). J Zool London 211:89-105
- Carranza J, Alvarez F, Redondo T (1990) Territoriality as a mating strategy in red deer. Anim Behav 40:79–88
- Chapman CA (1988) Patch use and patch depletion by the spider and howling monkeys of Santa Rosa National Park, Costa Rica. Behaviour 105:99-116
- Chapman CA, Fedigan LM (1984) Territoriality in the St. Kitts vervet, *Cercopithecus aethiops*. J Human Evol 13:677–686
- Charnov EL, Orians GH, Hyatt K (1976) Ecological implications of resource depression. Am Nat 110:247-259
- Cheney DL (1987) Interactions and relationships between groups. In: Smuts BB, Cheney DL, Seyfarth RM, Wrangham RW, Struhsaker TT (eds) Primate societies. University of Chicago Press, Chicago, pp 267–281
- Clutton-Brock TH (1977) Some aspects of intraspecific variation in feeding and ranging behaviour in primates. In: Clutton-Brock TH (ed) Primate ecology: studies of feeding and ranging behaviour in lemurs, monkeys and apes. Academic Press, New York, pp 539–556
- Clutton-Brock TH, Harvey PH (1977) Primate ecology and social organization. J Zool London 183:1-39
- Clutton-Brock TH, Guinness FE, Albon SD (1982) Red deer: behavior and ecology of two sexes. University of Chigaco Press, Chicago
- Clutton-Brock TH, Green D, Hiraiwa-Hasegawa M, Albon SD (1988) Passing the buck: resource defence, lek breeding and mate choice in fallow deer. Behav Ecol Sociobiol 23:281–296
- Coelho AM, Coelho LS, Bramblett CA, Bramblett SS, Quick LB (1976) Ecology, population characteristics, and sympatric association in primates; a socio-bioenergetic analysis of howler and spider monkeys in Tikal, Guatemala. Yearbook Phys Anthropol 20:95–135
- Cords M (1987) Forest guenons and patas monkeys: male-male competition in one-male groups. In: Smuts BB, Cheney DL, Seyfarth RM, Wrangham RW, Struhsaker TT (eds) Primate societies. University of Chigaco Press, Chicago, pp 98–111
- Crockett CM, Eisenberg JF (1987) Howlers: variations in group size and demography. In: Smuts BB, Cheney DL, Seyfarth RM, Wrangham RW, Struhsaker TT (eds) Primate societies. University of Chigaco Press, Chicago, pp 54–68
- Danner DA, Smith NS (1980) Coyote home range, movement, and relative abundance near a cattle feedyard. J Mammal 44:484-487

- Dare R (1974) The social behavior and ecology of spider monkeys, *Ateles geoffroyi*, on Barro Colorado Island. PhD dissertation, University of Oregon
- Dasmann RF, Taber PO (1956) Behavior of Colombian blacktailed deer with reference to population ecology. J Mammal 37:143–164
- David JHM (1973) The behaviour of the bontebok, *Damaliscus* dorcas dorcas, (Pallas 1766), with special reference to territorial behaviour. Z Tierpsychol 33:38-107
- David JHM (1978) Observations on territorial behaviour of springbok, Antidorcas marsupialis, in the Bontebok National Park, Swellendam. Zool Afr 13:123–141
- DeVore I, Hall KRL (1965) Baboon ecology. In: DeVore I (ed) Primate behavior: field studies of monkeys and apes. Holt, Rinehart and Winston, New York, pp 20-52
- DeVos A (1965) Territorial behavior among puku in Zambia. Science 148:1752–1753
- Dubost G (1980) L'ecologie et la vie sociale du Cephalophe bleu (*Cephalophe monticola* Thunberg), petit ruminant forestier africain. Z Tierpsychol 54:205–266
- Dunbar RIM, Dunbar EP (1974a) Social organization and ecology of the klipspringer (Oreotragus oreotragus). in Ethiopia. Z Tierpsychol 35:481–493
- Dunbar RIM, Dunbar EP (1974b) Ecology and population dynamics of *Colobus guereza* in Ethiopia. Folia Primatol 21:188– 208
- Elliott JP, McTaggart Cowan I (1978) Territoriality, density, and prey of the lion in Ngorongoro Crater, Tanzania. Can J Zool 56:1726–1734
- Eloff FC (1973) Ecology and behavior of the Kalahari lion. In: Eaton RL (ed) The world's cats, vol 1. World Wildlife Safari, Winston Oregon, pp 90–126
- Emlen ST, Oring LW (1977) Ecology, sexual selection, and the evolution of mating systems. Science 197:215–223
- Erlinge S (1977) Spacing strategy in stoat Mustela erminea. Oikos 28:32-42
- Erlinge S, Sandell M (1986) Seasonal changes in the social organization of male stoats, *Mustela erminea*: an effect of shifts between two decisive resources. Oikos 47:57–62
- Estes RD (1966) Behaviour and life history of the wildebeest (Connochaetes taurinus Burchell). Nature 212:999–1000
- Estes RD (1967) The comparative behavior of Grant's and Thomson's gazelles. J Mammal 48:189–209
- Estes RD (1969) Territorial behavior of the wildebeest (Connochaetes taurinus Burchell, 1823). Z Tierpsychol 26:284-370
- Feist JD, McCullough DR (1976) Behavior patterns and communication in feral horses. Z Tierpsychol 41:337–371
- Ferguson JWH, Nel JAJ, DeWet MJ (1983) Social organization and movement patterns of black-backed jackals *Canis mesomelas* in South Africa. J Zool London 199:487–502
- Fossey D, Harcourt AH (1977) Feeding ecology of free-ranging mountain gorilla (Gorilla gorilla beringei). In: Clutton-Brock TH (ed) Primate ecology: studies of feeding and ranging behaviour in lemurs, monkeys and apes. Academic Press, New York, pp 415–447
- Foster JB, Dagg AI (1972) Notes on the biology of the giraffe. E Afr Wildl J 10:1-16
- Frame LH, Malcolm JR, Frame GW, van Lawick H (1979) Social organization of African wild dogs (*Lycaon pictus*) on the Serengeti Plains, Tanzania 1967–1978. Z Tierpsychol 50:225–249
- Frank LG (1986) Social organization of the spotted hyaena (Crocuta crocuta). I. Demography. Anim Behav 34:1500–1509
- Franklin WL (1974) The social behavior of the vicuna. In: Geist V, Walther F (eds) The behaviour of ungulates and its relation to management. IUCN Publication, New Series 24, IUCN, Morges, pp 477–487
- Galat G, Galat-Luong A (1976) La colonisation de la mangrove par *Cercopithecus aethiops sabaeus* au Senegal. Terre et Vie 30:3-30
- Garshelis DL, Pelton MR (1981) Movements of black bears in the Great Smoky Mountains National Park. J Wildl Manage 45:912–925

- Garshelis DL, Johnson AM, Garshelis JA (1984) Social organization of sea otters in Prince William Sound, Alaska. Can J Zool 62:2648-2658
- Gautier-Hion A, Gautier J-P (1978) Le singe de Brazza: une strategie originale. Z Tierpsychol 46:84–104
- Geist V, Walther F (1974) The behaviour of ungulates and its relation to management. IUCN Publication, New Series 24, IUCN, Morges
- Gill FB, Wolf LL (1975) Economics of feeding territoriality in the golden-winged sunbird. Ecology 56:333–345
- Ginsberg JR (1989) The ecology of female behaviour and male mating success in the Grevy's zebra. Symp Zool Soc London 61:89-110
- Gittleman JL (1989) Carnivore behavior, ecology and evolution. Cornell University Press, Ithaca, NY
- Gittleman JL, Harvey PH (1982) Carnivore home-range size, metabolic needs and ecology. Behav Ecol Sociobiol 10:57–63
- Goddard J (1967) Home range, behaviour, and recruitment rates of two black rhinoceros populations. E Afr Wildl J 5:133–150
- Goldizen AW (1987) Tamarins and marmosets: communal care of offspring. In: Smuts BB, Cheney DL, Seyfarth RM, Wrangham RW, Struhsaker TT (eds) Primate societies. University of Chicago Press, Chicago, pp 34-43
- Gorman ML (1979) Dispersion and foraging of the small Indian mongoose, *Herpestes auropunctatus* (Carnivora: Viverridae) relative to the evolution of social viverrids. J Zool London 187:65-73
- Gosling LM (1974) The social behavior of Coke's hartebeest (Alcelaphus buselaphus cokei). In: Geist V, Walther F (eds) The behaviour of ungulates and its relation to management. IUCN Publication, New Series 24, IUCN, Morges, pp 488–511
- Gosling LM (1986) The evolution of mating strategies in male antelopes. In: Rubenstein DI, Wrangham RW (eds) Ecological aspects of social evolution. Princeton University Press, Princeton, pp 244–281
- Grant JWA (in press) Whether or not to defend: the influence of resource distribution. In: Huntingford FA, Torricelli P (eds) The behavioural ecology of fishes. Harwood, London
- Grant JWA, Kramer DL (1990) Territory size as a predictor of the upper limit to population density of juvenile salmonids in streams. Can J Fish Aquat Sci 47:1724-1737
- Grobler JH (1974) Aspects of the biology, population ecology and behaviour of the sable *Hippotragus niger niger* (Harris 1838) in the Rhodes Matopos National Park, Rhodesia. Arnoldia 7:1-36
- Hamilton WJ, Buskirk RE, Buskirk WH (1976) Defense of space and resources by chacma (*Papio ursinus*) baboon troops in an African desert and swamp. Ecology 57:1264–1272
- Hanks J, Price MS, Wrangham RW (1969) Some aspects of the ecology and behaviour of the defassa waterbuck (*Kobus defassa*) in Zambia. Mammalia 33:471–494
- Harding RSO (1976) Ranging patterns of a troop of baboons (*Papio anubis*) in Kenya. Folia Primatol 25:143–185
- Harestad AS, Bunnell FL (1979) Home range and body weight a reevaluation. Ecology 60:389–402
- Harris S (1980) Home ranges and patterns of distribution of foxes (Vulpes vulpes) in an urban area, as revealed by radio tracking.
 In: Amlaner CJ, Macdonald DW (eds) A handbook on biotelemetry and radio tracking. Pergamon Press, Oxford, pp 685–690
- Harrison MJS (1983a) Age and sex differences in the diet and feeding strategies of the green monkey, *Cercopithecus sabaeus*. Anim Behav 31:969–977
- Harrison MJS (1983b) Territorial behaviour in the green monkey, *Cercopithecus sabaeus*: seasonal defense of local food supplies. Behav Ecol Sociobiol 12:85–94
- Harvey PH, Pagel MD (1991) The comparative method in evolutionary biology. Oxford University Press, Oxford
- Hendrichs H (1975a) Changes in a population of dikdik, Madoqua (Rhynchotragus) kirki (Günther 1880). Z Tierpsychol 38:55-69
- Hendrichs H (1975b) Observations on a population of bohor reedbuck, *Redunca redunca* (Pallas 1767). Z Tierpsychol 38:44–54

- Henschel JR, Skinner JD (1991) Territorial behaviour by a clan of spotted hyaenas *Crocuta crocuta*. Ethology 88:223-235
- Hersteinsson P, Macdonald DW (1982) Some comparisons between red and Arctic foxes, *Vulpes vulpes* and *Alopex logopus*, as revealed by radio tracking. Symp Zool Soc London 49:259–289
- Hixon MA (1980) Food production and competitor density as the determinants of feeding territory size. Am Nat 115:510-530
- Hladik CM (1979) Diet and ecology of prosimians. In: Doyle GA, Martin RD (eds) The study of prosimian behavior. Academic Press, New York, pp 307-354
- Hornocker MG, Hash HS (1981) Ecology of the wolverine in northeastern Montana. Can J Zool 59:1286-1301
- Howard PC (1986) Spatial organization of common reedbuck with special reference to the role of juvenile dispersal in population regulation. Afr J Ecol 24:155–171
- Hrdy SB (1977) The langurs of Abu. Harvard University Press, Cambridge
- Isbell LA (1991) Contest and scramble competition: patterns of female aggression and ranging behavior among primates. Behav Ecol 2:143–155
- Jarman MV (1979) Impala social behaviour: territory, hierarchy, mating and the use of space. Adv Ethol 21:1-92
- Jarman PJ (1974) The social organization of antelope in relation to their ecology. Behaviour 58:215-267
- Jay PC (1965) The common langur of North India (*Presbytis entel-lus*). In: DeVore I (ed) Primate behavior: field studies of monkeys and apes. Holt, Rinehart and Winston, New York, pp 197– 249
- Jewell PA (1972) Social organization and movements of topi (*Damaliscus korrigum*) during the rut, at Ishasha, Queen Elizabeth Park, Uganda. Zool Afr 7:233-255
- Jolly A (1972) The evolution of primate behavior. MacMillan, New York
- Joubert E (1972) The social organization and associated behaviour in the Hartmann zebra. Madoqua 6:17-56
- Joubert E, Eloff FC (1971) Notes on the ecology and behaviour of the black rhinoceros *Diceros bicornis* Linn. 1758 in South West Africa. Madoqua 1:5-53
- Joubert SCJ (1972) Territorial behaviour of the tsessebe (Damaliscus lunatus, Burchell) in the Kruger National Park. Zool Afr 7:141-156
- Joubert SCJ (1974) The social organization of the roan antelope *Hippotrogus equinus* and its influence on the spatial distribution of herds in the Kruger National Park. In: Geist V, Walther F (eds) The behaviour of ungulates and its relation to management. IUCN Publication, New Series 24, IUCN, Morges, pp 661–675
- Jungius H (1971) The biology and behaviour of the reedbuck (*Redunca arundinum* Boddaert 1785) in the Kruger National Park. Verlag Paul Parey, Hamburg
- Kano T (1982) The social group of pygmy chimpanzees (Pan paniscus) of Wamba. Primates 23:171-188
- Kavanagh M (1978) The diet and feeding behaviour of Cercopithecus aethiops tantalus. Folia Primatol 30:30-63
- Kavanagh M (1981) Variable territoriality among tantalus monkeys in Cameroon. Folia Primatol 36:76–98
- Kiley-Worthington M (1965) The waterbuck (Kobus defassa Ruppel 1835 and K. ellipsiprimnus Ogilby 1833) in east Africa: spatial distribution. A study of sexual behaviour. Mammalia 29:177– 204
- King CM (1975) The home range of the weasel (*Mustela nivalis*) in an English woodland. J Anim Ecol 44:639–665
- Kitchen DW (1974) Social behavior and ecology of the pronghorn. Wildl Monogr 38:1–96
- Klein LL, Klein DJ (1975) Social and ecological contrasts between four taxa of Neotropical primates. In: Tuttle R (ed) Socioecology and psychology of primates. Mouton, The Hague, pp 59– 85
- Klingel H (1969) The social organization and population ecology of the plains zebra (*Equus quagga*). Zool Afr 4:249–263

- Klingel H (1972) Social behaviour of African Equidae. Zool Afr 7:175–185
- Klingel H (1974) A comparison of the social behaviour of the Equidae. In: Geist V, Walther F (eds) The behaviour of ungulates and its relation to management. IUCN Publication, New Series 24, IUCN, Morges, pp 124–132
- Kruuk H (1972) The spotted hyena: a study of predation and social behavior. University of Chicago Press, Chicago
- Kruuk H (1978) Spatial and territorial behaviour of the European badger *Meles meles*. J Zool London 184:1–19
- Kruuk H, Parish T (1987) Changes in the size of groups and ranges of the European badger (*Meles meles* L.) in an area in Scotland. J Anim Ecol 56:351–364
- Kruuk H, Sands WA (1972) The aardwolf (*Proteles cristatus* Sparrman) 1783 as predator of termites. E Afr Wildl J 10:211–227
- Lamprecht J (1979) Field observations on the behaviour and social system of the bat-eared fox *Otocyon megalotis* Desmarest. Z Tierpsychol 49:260–284
- Langbein J, Thirgood SJ (1989) Variation in mating systems of fallow deer (*Dama dama*) in relation to ecology. Ethology 83:195-214
- Lawick-Goodall H van, Lawick-Goodall J van (1970) The innocent killers. Collins, London
- Leighton DR (1987) Gibbons: territoriality and monogamy. In: Smuts BB, Cheney DL, Seyfarth RM, Wrangham RW, Struhsaker TT (eds) Primate societies. University of Chicago Press, Chicago, pp 135–145
- Lent PC (1969) A preliminary study of the Okavango lechwe (Kobus leche leche Gray). E Afr Wildl J 7:147-157
- Leuthold W (1966) Variations in territorial behavior of Uganda kob Adenota kob thomasi (Neumann 1896). Behaviour 27:215– 258
- Leuthold W (1970) Observations on the social organization of impala (*Aepyceros melampus*). Z Tierpsychol 27:693-721
- Leuthold W (1974) Observations on home range and social organization of lesser kudu, *Tragelaphus imberbis* (Blyth 1869). In: Geist V, Walther F (eds) The behaviour of ungulates and its relation to management. IUCN Publication, New Series 24, IUCN, Morges, pp 206-234
- Leuthold W (1977) African ungulates. Springer, Berlin Heidelberg New York
- Leuthold W, Sale JB (1973) Movement and patterns of habitat utilization of elephants in Tsavo National Park, Kenyo. E Afr Wildl J 11:369–384
- Lindburg DG (1977) Feeding behaviour and diet of Rhesus monkeys (*Macaca mulatta*) in a Siwalik forest in North India. In: Clutton-Brock TH (ed) Primate ecology: studies of feeding and ranging behaviour in lemurs, monkeys and apes. Academic Press, New York, pp 223-249
- Lindzey FG, Meslow EC (1977) Home range and habitat use by black bears in southwestern Washington. J Wildl Manage 41:413-425
- Lott DF (1984) Intraspecific variation in the social systems of wild vertebrates. Behaviour 88:266-325
- Lott DF (1991) Intraspecific variation in the social systems of wild vertebrates. Cambridge University Press, Cambridge
- Loughlin TR (1980) Home range and territoriality of sea otters near Monterey, California. J Wildl Manage 44: 576–582
- Macdonald DW (1979) The flexible social system of the golden jackal, *Canis aureus*. Behav Ecol Sociobiol 5:17-38
- Mace GM, Harvey PH, Clutton-Brock TH (1983) Vertebrate home-range size and energetic requirements. In: Swingland IR, Greenwood PJ (eds) The ecology of animal movement. Clarendon, Oxford, pp 32–53
- MacFarland Symington M (1988) Demography, ranging patterns, and activity budgets of black spider monkeys (*Ateles paniscus chamek*) in the Manu National Park, Peru. Am J Primatol 15:45-67
- Malcolm JR (1986) Socio-ecology of bat-eared foxes (Otocyon megalotis). J Zool Lond 208:457–467

- Marler P (1972) Vocalization of East African monkeys, 2: black and white colobus. Behaviour 42:175–197
- Mason DR (1976) Some observations on social organization and behaviour of springbok on the Jack Scott Nature Reserve. S Afr J Wildl Res 6:33-39
- Mason WA (1968) Use of space by Callicebus groups. In: Jay PC (ed) Primates: studies of adaptation and variability. Holt, Rinehart, and Winston, New York, pp 200-216
- McGuire MT (1974) The St. Kitts vervet. Contrib Primatol 1:1-199
- McNab BK (1963) Bioenergetics and the determination of home range size. Am Nat 97:133-140
- Melnick DJ, Pearl MC (1987) Cercopithecines in multimale groups: genetic diversity and population structure. In: Smuts BB, Cheney DL, Seyfarth RM, Wrangham RW, Struhsaker TT (eds) Primate societies. University of Chicago Press, Chicago, pp 121-134
- Michael ED (1965) Movement of white-tailed deer on the Welder Wildlife Refuge. J Wildl Manage 29:44-52
- Miller FL (1974) Four types of territoriality observed in a herd of black-tailed deer. In: Geist V, Walther F (eds) The behaviour of ungulates and its relation to management. IUCN Publication, New Series 24, IUCN, Morges, pp 644-660
- Mitani JC, Rodman PS (1979) Territoriality: the relation of ranging patterns and home range size to defendability, with an analysis of territoriality among primate species. Behav Ecol Sociobiol 5:241-251
- Miura S (1984) Social behavior and territoriality in male sika deer (Cervus nippon Temminck 1838) during the rut. Z Tierpsychol 64:33-73
- Mloszewski MJ (1983) The behaviour and ecology of the African buffalo. Cambridge University Press, Cambridge
- Moehlman PD (1986) Ecology of cooperation in canids. In: Rubenstein DI, Wrangham RW (eds) Ecological aspects of social evolution. Princeton University Press, Princeton, pp 64-86
- Monfort-Braham N (1975) Variations dans la structure sociale du topi, *Damaliscus korrigum* Ogilby, au Parc National de l'Akagera, Rwanda. Z Tierpsychol 39:332–364
- Mukinya JG (1973) Density, distribution, population structure and social organization of the black rhinoceros in Masai Mara Game Reserve. E Afr Wildl J 11:385–400
- Murray MG (1982a) The rut of impala: aspects of seasonal mating under tropical conditions. Z Tierpsychol 59:319–337
- Murray MG (1982b) Home range, dispersal and the clan system of impala. Afr J Ecol 20:253–269
- Nelson ME, Mech LD (1981) Deer social organization and wolf predation in northeastern Minnesota. Wildl Monogr 77:53 pp
- Neyman PF (1978) Aspects of the ecology and social organization of free-ranging cotton-top tamarins (*Saguinus oedipus*) and the conservation status of the species. In: Kleiman DG (ed) Biology and conservation of the Callitrichidae. Smithsonian Institution Press, Washington, pp 39–71
- Nishida T (1979) The social structure of chimpanzees of the Mahale Mountains. In: Hamburg DA, McCown ER (eds) The great apes. Benjamin/Cummings, Menlo Park, pp 73–121
- Oates JF (1977) The guereza and its food. In: Clutton-Brock TH (ed) Primate ecology: studies of feeding and ranging behaviour in lemurs, monkeys and apes. Academic Press, New York, pp 276–319
- Oliver MDN, Short NRM, Hanks J (1978) Population ecology of oribi, grey rhebuck and mountain reedbuck in Highmoor State Forest Land, Nepal. S Afr J Wildl Res 8:95-105
- Owens MJ, Owens DD (1978) Feeding ecology and its influence on social organization in brown hyenas (*Hyaena brunnea*, Thunberg) of the central Kalahari Desert. E Afr Wildl J 16:113-135
- Owens D, Owens M (1979) Notes on the social organization and behavior in brown hyenas (*Hyaena brunnea*). J Mammal 60:405-408
- Owen-Smith N (1972) Territoriality: the example of the white rhinoceros. Zool Afr 7:273–280

- Owen-Smith N (1977) On territoriality in ungulates and an evolutionary model. Q Rev Biol 52:1-38
- Owen-Smith N (1984) Spatial and temporal components of the mating systems of kudu bulls and red deer stags. Anim Behav 32:321-332
- Pagel MD, Harvey PH (1988) Recent developments in the analysis of comparative data. Q Rev Biol 63:413-440
- Pemberton JM, Balmford AP (1987) Lekking in fallow deer. J Zool London 213:762–765
- Peterson RO (1977) Wolf ecology and prey relationships on Isle Royale. U.S. National Park Service Monograph No. 11, Washington
- Phillips RL, Berg WE, Siniff DB (1973) Moose movement patterns and range use in northeastern Minnesota. J Wildl Manage 37:266-278
- Pollock JI (1977) The ecology and sociology of feeding in *Indri indri*. In: Clutton-Brock TH (ed) Primate ecology: studies of feeding and ranging behaviour in lemurs, monkeys and apes. Academic Press, New York, pp 37–69
- Pollock JI (1979) Spatial distribution and ranging behavior in lemurs. In: Doyle GA, Martin RD (eds) The study of prosimian behaviour. Academic Press, New York, pp 359–409
- Prior R (1968) The roe deer of Cranborne Chase. Oxford, London
- Rasa OAE (1987) The dwarf mongoose: a study of behavior and social structure in relation to ecology in a small, social carnivore. Adv Study Behav 17:121-163
- Richard A (1977) The feeding behaviour of *Propithecus verreauxi*. In: Clutton-Brock TH (ed) Primate ecology: studies of feeding and ranging behaviour in lemurs, monkeys and apes. Academic Press, New York, pp 72–96
- Richard A (1987) Malagasy prosimians: female dominance. In: Smuts BB, Cheney DL, Seyfarth RM, Wrangham RW, Struhsaker TT (eds) Primate societies. University of Chicago Press, Chicago, pp 25-33
- Richter W von (1972) Territorial behaviour of the black wildebeest, Connochaetes gnou. Zool Afr 7:207–231
- Robbel H, Child G (1975) Notes on the territorial behaviour in lechwe. Mammalia 39:707-709
- Robinson JG (1981) Vocal regulation and inter- and intragroup spacing during boundary encounters in the titi monkeys, *Callicebus moloch*. Primates 22:161–172
- Robinson JG, Janson CH (1987) Capuchins, squirrel monkeys, and Atelines: socioecological convergence with Old World primates. In: Smuts BB, Cheney DL, Seyfarth RM, Wrangham RW, Struhsaker TT (eds) Primate societies. University of Chicago Press, Chicago, pp 69–82
- Robinson JG, Wright PC, Kinzey WG (1987) Monogamous cebids and their relatives: intergroup calls and spacing. In: Smuts BB, Cheney DL, Seyfarth RM, Wrangham RW, Struhsaker TT (eds) Primate socieities. University of Chicago Press, Chicago, pp 44-53
- Rood JP (1983) The social system of the dwarf mongoose. In: Eisenberg JF, Kleiman DG (eds) Advances in the study of mammalian behavior. American Society of Mammalogists Special Publication No. 7, pp 454–488
- Roosmalen MGM van (1980) Habitat preferences, diet, feeding strategy, and social organization of the black spider monkey (Ateles p. paniscus Linnaeus 1758) in Surinam. Ph D thesis, Wageningen, The Netherlands
- Rosser AM (1990) Resource distribution, density, and determinants of mate access in puku. Behav Ecol 3:13–24
- Rubenstein DI (1981) Behavioural ecology of island feral horses. Equine Vet J 13:27-34
- Sandell MJ (1989) The mating tactics and spacing patterns of solitary carnivores. In: Gittleman JL (ed) Carnivore behavior, ecology, and evolution. Cornell University Press, Ithaca, pp 164– 182
- Schaller GB (1967) The deer and the tiger. University of Chicago Press, Chicago
- Schaller GB (1972) The Serengeti lion: a study of predator-prey relations. University of Chicago Press, Chicago

- Biotropica 12:161–168 Schaller GB, Qitao T, Johnson KG, Xiaoming W, Heming S, Jinchu H (1989) The feeding ecology of giant pandas and Asiatic black bears in the Tangjiahe Reserve, China. In: Gittleman JL (ed) Carnivore behavior, ecology, and evolution. Cornell University Press, Ithaca, pp 212–241
- Schenkel R (1966) Play, exploration and territoriality in the wild lion. Symp Zool Soc London 18:11-22
- Schmidt JL, Gilbert DL (1978) Big game of North America: ecology and management. Stackpole, Harrisburg
- Schoener TW (1968) Sizes of feeding territories among birds. Ecology 49:123-141
- Schoener TW (1981) An empirically based estimate of home range. Theor Pop Biol 20:281-325
- Schoener TW (1983) Simple models of optimal feeding-territory size: a reconciliation. Am Nat 121:608-629
- Schoener TW (1987) Time budgets and territory size: some simultaneous optimization models for energy maximizers. Am Zool 27:259-291
- Schweinsburg RE (1971) Home range, movements, and herd integrity of the collared peccary. J Wildl Manage 35:455-460
- Seidensticker JC, Hornocker MG, Wiles WV, Messick JP (1973) Mountain lion social organization in the Idaho primitive area. Wildl Monogr 35:1–60
- Servheen C (1983) Grizzly bear food habits, movements, and habitat selection in the Mission Mountains, Montana. J Wildl Manage 47:1026–1035
- Simonds PE (1965) The bonnet macaque in South India. In: De-Vore I (ed) Primate behavior: field studies of monkeys and apes. Holt, Rinehart and Winston, New York, pp 175–196
- Smith JLD, McDougal CW, Sunquist ME (1987) Female land tenure system in tigers. In: Tilson RL, Seal US (eds) Tigers of the world. Noyes Publications, Park Ridge, pp 97–109
- Smuts BB, Cheney DL, Seyfarth RM, Wrangham RW, Struhsaker TT (1987) Primate societies. University of Chicago Press, Chicago
- Spinage CA (1969) Naturalistic observations on the reproductive and maternal behaviour of the Uganda defassa waterbuck *Kobus defassa ugandae* Neumann. Z Tierpsychol 26:39–47
- Spinage CA (1982) A territorial antelope: the Uganda waterbuck. Academic Press, London
- Stamps JA (1984) The growth costs of territorial overlap in a juvenile lizard (Anolis aeneus). Behav Ecol Sociobiol 15:115–119
- Stamps JA, Eason PK (1989) Relationships between spacing behavior and growth rates: a field study of lizard feeding territories. Behav Ecol Sociobiol 25:99–107
- Struhsaker TT (1967) Ecology of vervet monkeys (Cercopithecus aethiops) in the Masai-Amboseli Game Reserve, Kenya. Ecology 48:891–904
- Struhsaker TT, Leland L (1987) Colobines: infanticide by adult males. In: Smuts BB, Cheney DL, Seyfarth RM, Wrangham RW, Struhsaker TT (eds) Primate societies. University of Chicago Press, Chicago, pp 83–97

Appendix. Species and data used in the analyses for (a) carnivores, (b) male ungulates and (c) primates. Type: D = defended, U = undefended; HRS=home range size (km²); GS=group size; GM=

- Sugiyama Y (1971) Characteristics of the social life of bonnet macaques (*Macaca radiata*). Primates 12:247–266
- Sussman RW (1977) Feeding ecology of *Lemur catta* and *Lemur fulvus*. In: Clutton-Brock TH (ed) Primate ecology: studies of feeding and ranging behaviour in lemurs, monkeys and apes. Academic Press, New York, pp 1–36
- Tello JLPL, Gelder RG van (1975) The natural history of nyala Tragelaphus angasi (Mammalia, Bovidae) in Mozambique. Bull Am Mus Nat Hist 155:319-386
- Terborgh J (1983) Five new world primates: a study in comparative ecology. Princeton University Press, Princeton
- Tilson RL, Henschel JR (1986) Spatial arrangement of spotted hyaena groups in a desert environment. Namibia. Afr J Ecol 24:173–180
- Turner FB, Jennrich RI, Weintraub JD (1969) Home ranges and body sizes of lizards. Ecology 50:1076–1081
- Verheyen R (1955) Contribution à l'éthologie du waterbuck Kobus defassa Ugandae Neumann et de l'antilope harnachée Tragelaphus scriptus (Pallas). Mammalia 190:309–319
- Walther FR von (1965) Verhaltensstudion an der Grantgazelle (Gazella granti Brooke 1872) im Ngorongro-Krater. Z Tierpsychol 22:167–208
- Walther FR (1972a) Social grouping in Grant's gazelle (Gazella granti Brooke 1827) in the Serengeti National Park. Z Tierpsychol 31:348–403
- Walther FR von (1972b) Territorial behaviour in certain horned ungulates, with special reference to the examples of Thomson's and Grant's gazelles. Zool Afr 7:303–307
- Walther FR von (1978) Behavioral observations on oryx antelope (Oryx beisa) invading Serengeti National Park, Tanzania. J Mammal 59:243–260
- Warner RR (1980) The coevolution of behavioral and life-history characteristics. In: Barlow GW, Silverberg J (eds) Sociobiology: beyond nature/nurture? Westview Press, Boulder, pp 151– 188
- Waser PM, Wiley RH (1979) Mechanisms and evolution of spacing in animals. In: Marler P, Vandenbergh JG (eds) Handbook and behavioral neurobiology, Vol 3, Social behavior and communication. Plenum Press, New York, pp 159–223
- Wilson EO (1975) Sociobiology: the new synthesis. Belknap Press, Cambridge
- Wirtz P (1982) Territory holders, satellite males and bachelor males in a high density population of waterbuck (*Kobus ellipsiprymnus*) and their associations with conspecifics. Z Tierpsychol 58:277-300
- Woodward GL (1979) The social system of feral asses (Equus asinus). Z Tierpsychol 49: 304–316
- Wrangham RW (1977) Feeding behaviour of chimpanzees in Gombe National Park, Tanzania. In: Clutton-Brock TH (ed) Primate ecology: studies of feeding and ranging behaviour in lemurs, monkeys and apes. Academic Press, New York, pp 503– 538
- Young BF, Ruff RL (1982) Population dynamics and movements of black bears in east central Alberta. J Wildl Manage 46:845– 860

group mass (kg); Diet=proportion of flesh in diet for carnivores and proportion of leaves in diet for primates; DRL=day range length (m).

Species	Туре	HRS	GS	GM	Diet	DRL	Sources ^a
(a) Carnivores							
Herpestes auropunctatus	U	0.31	1	0.78	0.15	-	57
Helogale parvula	D	0.56	10.4	5.2	0.09	_	142, 150
Panthera leo	D	108	14.4	1690	1.00	-	36, 155, 158
Panthera leo	U	189	5.2	565	1.00	_	37
Panthera pardus	D	16.9	2	49	0.97	-	9
Panthera onca	U	31.5	1	65	0.97	-	156
Panthera tigris	D	20.7	3	288	0.98		164
Panthera tigris	U	65	3	288	0.98	_	154
Felis concolor	U	263	1	46	1.00		161

pecies	Туре	HRS	GS	GM	Diet	DRL	Sources ^a
Acinonyx jubatus	D	150	2.5	116	1.00	-	14, 15
Erocuta crocuta	D	80	32.5	1268	1.00	-	68, 92
Frocuta crocuta	U	315	38	1482	1.00	-	48, 173
Iyaena brunnea	D	170	13	463	0.65		133
Iyaena brunnea	U	40	1	48	0.65	-	132
Proteles cristatus	D	1.5	1	8.5	0.06	_	95
liluropoda melanoleuca	U	5.2	1	95	0.00		157
Irsus americanus	U	69.6	1	100	0.05	_	3, 51, 107, 182
Irsus arctos	U	844	1	189	0.05		162
lopex lagopus	D	12.5	3	10	_	_	69
anis aureus	D	0.43	13	92.6	0.58	_	109, 122
Canis aureus	Ũ	9.7	6	42.8	0.58	_	98
Canis latrans	D	9.3	7	83.5	0.93	-	7
anis latrans	Ŭ	27.2	1.5	18	0.93	_	7, 26
anis lupus	D	280	1.5	273	1.00	_	137
anis rupus anis mesomelas	D	5.3	5.5	30			
ycaon pictus	U	1750		30 167	-		44, 122
			9.8		1.00	-	47
tocyon megalotis	D	0.73	4.9	8.7	0.14	-	96
tocyon megalotis	U	3.53	6	11.3	0.14		111
ulpes vulpes	D	0.45	4.4	23.6	0.64	_	69
ulpes vulpes	U	0.45	1	5.2	0.64	_	64
nhydra lutris	D	0.53	1	35	-	-	13, 52, 108
leles meles	D	1.0	4	37.6	0.22	-	93
leles meles	U	2.7	1	8.4	0.22	_	94
ulo gulo	U	405	1	11.6			71
lustela erminea	D	0.14	1	0.26	0.95	_	38, 39
lustela nivalis	U	0.19	1	0.11	0.95	_	86
) Male Ungulates							
oxodonta africana	U	864	1	5000	_	_	105
eratotherium simum	D	1.5	2	5900	_		134
iceros bicornis	D	4.1	$\frac{2}{2}$	2200		_	104
iceros bicornis	U	24.2	1	1100			
					_		55, 80, 124
quus asinus	D	0.77	1	260		_	180
quus asinus	U	6.95	1	260	-	-	90, 180
quus caballus	D	3.0	11	3500	-		153
quus caballus	U	21.4	4	1225	-	-	8, 43
quus grevyi	D	6.3	1	430	-	-	54, 91
quus quagga	U	160	7	1263	-	_	89
quus zebra	U	7.8	5	1080	-		78a, 91
hacochoerus aethiopicus	U	1.8	1	85	_	_	104
ayassu tajacu	D	1.0	10	216	-		160
ama vicugna	D	1.7	7	275	_	_	49
lces alces	Ū	27.6	1	411	_	_	6, 138
xis axis	Ũ	4.5	1	76	-	_	154
ervus canadensis	D	2.2	8	301	_		159
ervus elaphus	D	0.023	1	122	_		16
ervus elaphus ervus elaphus	U U	0.33	7	632	_		21
	D	0.33		632 70	-		
ervus nippon ama dama			1		_		120
ama dama	D	0.015	1	60 26	_		22, 97, 136
apreolus capreolus	D	0.29	1	26	-	_	141
docoileus hemionus	D	0.46	1	72			118
docoileus hemionus	U	0.77	1	72	-	-	28
docoileus virginianus	U	4.6	1	91	_	_	117, 127
iraffa camelopardalis	U	113	1	1100	-		46, 104
ntilocapra americana	D	1.27	1	58	-	_	11, 87
os gaurus	U	30	10	5076	_	_	154
ncerus caffer	Ŭ	601	310	186000	_	_	121
agelaphus angasi	Ŭ	3.1	1.5	162	_	_	4, 171
agelaphus imberbis	U	2.2	1.5	102	_	_	103
agelaphus imberois agelaphus scriptus	D	0.025	3	193	-	_	103
			9.7				
agelaphus strepsiceros	U	8.0		1930	-	-	135
urotragus orxy	U	34	1	690			59
phalophus monticola	D	0.03	3	22.5	-	_	33
edunca arundinum	D	0.51	3	183	-		81
edunca arundinum	U	0.74	1	78	-	_	72
edunca redunca	D	0.45	6	250	-	—	67b
obus ellipsiprymnus	D	1.05	1	236	—	_	62, 85, 165, 166
							179
obus kob	D	0.02	1	90			101

Species	Туре	HRS	GS	GM	Diet	DRL	Sources ^a
Kobus leche	D	0.0049	1	127	_	_	100, 146
Kobus vardoni	D	0.11	1	77		_	32, 152
Hippotragus equinus	U	84	10	2700 250	_	-	79 60
Hippotragus niger Oryx gazella	D D	0.33 4.5	1 1	205		_	59
Oryx gazella	U U	151	8	1640		_	59, 178
Connochaetes gnou	D	0.18	1	180		_	42, 145
Connochaetes taurinus	D	0.02	1	462		_	40, 42
Alcelaphus buselaphus	D	0.31	1	142	-	_	58
Damaliscus dorcas	D	0.155	1	77	-		29
Damaliscus lunatus	D	2.0	5	680	-	-	78b, 123
Damaliscus korrigum	U	80.0	15	1950	-	-	76
Aepyceros melampus	D	0.37	1	59	-	_	74, 102, 125, 126
Antidorcas marsupialis	D	0.33	1	32	-	-	30, 114
Antilope cervicapra	D	1.1	1	38	—		154
Gazella granti	D	0.71	1	80 24	_	-	41, 175, 176
Gazella thomsoni Litocranius walleri	D D	0.046 5.3	1 1	24 32		_	41, 177 104
Oreotragus oreotragus	D	0.081	2	36			34
Madoqua kirki	D	0.077	$\frac{2}{2}$	11			67a
Ourebia ourebia	D	0.37	2.5	55	_	_	131, 166
Pelea capreolus	D	0.77	3	58	-	_	131
(a) Primatas							
(c) Primates Microcebus murinus	U	0.010	1	0.08	0.47	_	144
Indri indri	D	0.17	4	31.5	0.35	500	19, 139, 140
Propithecus verreauxi	D	0.05	7	19	0.27	500	19, 119, 140, 143
Lemur catta	D	0.12	16	32.7	0.25		12, 19, 70, 77, 170
Lemur catta	U	0.074	18	46.5	0.44	950	12, 19, 70, 77, 170
Lemur fulvus	U	0.009	9.5	95.5	0.89	138	19, 170
Lepilemur mustelinus	U	0.002	2	1.28	0.51	—	70, 140, 143, 144
Galago alleni	D	0.26	6	1.1	0.00	-	10
Galago crassicaudatus	D	0.085	6	6	0.62		10
Galago demidovii	D	1.3	10	4.7	0.10	-	10
Galago garnetti Calaga amagalansis	D D	0.15 0.12	3 6	0.58 1.0	0.00 0.48	-	10 10
Galago senegalensis Galago zanzibanicus	D	0.023	6	0.66	0.48	_	10
Perodicticus potto	D	0.16	2	1.6	0.00		10
Tarsius bancanus	D	0.015	2	0.25	0.00	_	10
Tarsius spectrum	D	0.01	6	0.9	0.00		10
Saguinus fuscicollis	D	0.3	6.5	1.75	0.00	1220	19, 56, 172
Saguinus imperator	D	0.3	3.6	1.1	0.00	1420	19, 56, 172
Saguinus labiatus	D	0.32	4.2	1.3	_	_	56
Saguinus oedipus	D	0.25	6	1.7	-	1708	56, 128
Alouatta palliata	U	0.22	12	64	0.54	387	20, 25, 119
Alouatta pigra	U	1.25	5.5	25.3	-	250	25
Alouatta seniculus	U	0.16	7.2	39	0.53	547	19, 25
Ateles belzebuth	D	3.24	14.5	65	0.12	2250	19, 88, 148
Ateles geoffroyi	U D	1.39 2.06	42 20	120 92	0.21 0.12	2380	17, 23, 27, 148
Ateles paniscus Lagothrix lagothricha	U	4.0	33	126	-	2380	110, 148, 151 148
Cebus albifrons	U	1.5	15	29	0.10	1800	148
Cebus apella	U	0.8	10	20	0.10	2070	19, 148, 172
Cebus capucinus	D	0.65	15	37	0.02	2070	148
Cebus olivaceus	Ŭ	2.75	20	36.7	0.05	2100	19, 148
Saimiri sciureus	Ŭ	2.5	35	18	0.00		19, 148, 172
Aotus trivirgatus	D	0.1	4.5	3.5	0.10	710	148
Callicebus moloch	D	0.021	3.1	3.2		570	19, 113, 147, 149
Callicebus torquatus	U	0.20	4	4.4	0.13	820	19, 149
Chiropotes albinasus	D	3.0	25	59.2	0.10	2250	149
Chiropotes satanas	D	2.25	19	42.6	0.01	2500	149
Cercocebus albigena	U	4.1	15.4	89	0.05	-	19, 119, 149
Pithecia pithecia	D	0.07	2.7	3	0.00	-	149
Cercopithecus aethiops	D	0.83	23	64	0.35	1446	19, 50, 65, 66, 83, 84, 116, 167
Cercopithecus aethiops	U	0.37	50	120	0.51	1670	18, 83, 84, 115
Cercopithecus ascanius	D	0.31	30	80	0.13	1495	19, 24
Cercopithecus campbelli	D	0.03	10.5	56.7	_	_	24

Species	Type	HRS	GS	GM	Diet	DRL	Sources ^a
Cercopithecus cephus	D	0.36	11.5	30.2	0.06	1637	24
Cercopithecus mitis	D	0.37	26	115	0.23	1217	19, 24
Cercopithecus neglectus	U	0.066	4	16.4	0.09	530	24, 53
Erythrocebus patas	D	45.3	28	164	-	3290	19, 24
Macaca fuscata	U	1.42	37	286	_	-	19, 116
Macaca mulatta	D	8.0	33	114	_	1428	19, 106
Macaca radiata	U	2.79	32	134	_	790	19, 116, 163, 169
Papio anubis	U	12.9	68	566	0.59	5200	1, 19, 20, 31, 63,
							116
Papio ursinus	U	14.7	50	643	0.90	5533	19, 61
Papio ursinus	D	5.5	60	557	0.90	_	5, 19, 31, 116
Papio cynocephalus	U	24.1	41	535	0.80	5900	2, 19, 116
Colobus badius	U	0.53	34	208	0.74	557	19, 148, 168
Colobus guereza	U	0.15	12	59.5	0.77	535	19, 35, 112, 130
Colobus guereza	D	0.09	8	57	0.60	481	19, 130, 168
Presbytis entellus	D	0.50	22	170	-	360	19, 73, 168
Presbytis entellus	U	3.3	43	411	0.90	_	19, 73, 75, 119
Presbytis johnii	D	1.62	9	90	0.78	_	19, 168
Hylobates agilis	D	0.29	4.4	18	0.39	1217	19, 99
Hylobates hoolock	D	0.22	3.2	16	0.32	_	99
Hylobates klossii	D	0.065	3.8	17.4	0.02	1514	19, 99
Hylobates lar	D	0.49	3.4	16.5	0.31	1545	19, 99
Hylobates muelleri	D	0.36	3.4	15.4	0.32	833	19
Hylobates pileatus	D	0.36	3.7	16.8	0.13	833	19, 99
Hylobates syndactylus	D	0.34	4	37.5	0.44	854	19, 99
Gorilla gorilla	U	6.5	11	1041	0.86	328	19, 45
Pan paniscus	U	45	63	1285	_	_	19, 82
Pan troglodytes	D	11.5	28	810	0.37	-	19, 129
Pan troglodytes	U	11.5	28	766	0.28	-	19, 119, 181

^a 1 = Aldrich-Blake et al. (1971), 2 = Altmann and Altmann (1970), 3 =Amstrup and Beecham (1976), 4 = Anderson (1980), 5 = Anderson (1981), 6 = van Ballenberghe and Peeke (1971), 7 = Bekoff and Wells (1986), 8 = Berger (1977), 9 = Bertram (1982), 10 = Breader (1987), 11 = Bromley (1969), 12 = Budnitz and Dainis (1975), 13 = Calkins and Lent (1975), 14=Caro and Collins (1986), 15=Caro and Collins (1987); 16=Carranza et al. (1990), 17=Chapman (1988), 18 = Chapman and Fedigan (1984), 19 = Cheney (1987), 20 = Clutton-Brock (1977), 21 = Clutton-Brock et al. (1982), 22 = Clutton-Brock et al. (1988), 23 = Coelho et al. (1976), 24 = Cords (1987), 25 = Crockett and Eisenberg (1987), 26 = Danner and Smith (1980), 27 = Dare (1974), 28 = Dasmann and Taber (1956), 29 = David (1973), 30 = David (1978), 31 = DeVore and Hall (1965), 32 = DeVos (1965), 33 = Dubost (1980), 34 = Dunbar and Dunbar (1974a), 35 = Dunbar and Dunbar (1974b), 36 = Elliott and McTaggart Cowan (1978), 37 = Eloff (1973), 38 = Erlinge (1977), 39 = Erlinge and Sandell (1986), 40 = Estes (1966), 41 = Estes (1967), 42 = Estes (1969), 43 = Feist and McCullough (1976), 44 = Ferguson et al. (1983), 45 = Fossey and Harcourt (1977), 46 = Foster and Dagg (1972), 47 = Frame et al. (1979), 48 = Frank (1986), 49=Franklin (1974), 50=Galat and Galat-Luong (1976), 51= Garshelis and Pelton (1981), 52 = Garshelis et al. (1984), 53 =Gauthier-Hion and Gauthier (1978), 54=Ginsberg (1989), 55= Goddard (1967), 56=Goldizen (1987), 57=Gorman (1979), 58= Gosling (1974), 59 = Gosling (1986), 60 = Grobler (1974), 61 = Hamilton et al. (1976), 62 = Hanks et al. (1969), 63 = Harding (1976), 64 = Harris (1980), 65 = Harrison (1983a), 66 = Harrison (1983b), 67a = Hendrichs (1975a), 67b = Hendrichs (1975b), 68 = Henschel and Skinner (1991), 69 = Hersteinsson and Macdonald (1982), 70 =Hladik (1979), 71 = Hornocker and Hash (1981), 72 = Howard (1986), 73 = Hrdy (1977), 74 = Jarman (1979), 75 = Jay (1965) 76 = Jewell (1972), 77 = Jolly (1972), 78a = Joubert E (1972), 78b = Joubert S (1972), 79=Joubert (1974), 80=Joubert and Eloff (1971), 81 = Jungius (1971), 82 = Kano (1982), 83 = Kavanagh (1978), 84 = Kavanagh (1981), 85 = Kiley-Worthington (1965), 86 = King (1975), 87 = Kitchen (1974), 88 = Klein and Klein (1975), 89 = Klingel (1969), 90 = Klingel (1972), 91 = Klingel (1974), 92 = Kruuk (1972), 93=Kruuk (1978), 94=Kruuk and Parish (1987) 95= Kruuk and Sands (1972), 96 = Lamprecht (1979), 97 = Langbein and Thirgood (1989), 98 = van Lawick-Goodall and van Lawick-Goodall (1970), 99 = Leighton (1987), 100 = Lent (1969), 101 = Leuthold (1966), 102 = Leuthold (1970), 103 = Leuthold (1974), 104 = Leuthold (1977), 105 = Leuthold and Sale (1973), 106 = Lindburg (1977), 107 = Lindzey and Meslow (1977), 108 = Loughlin (1980), 109 = Macdonald (1979), 110 = MacFarland Symington (1988), 111 = Malcolm (1986), 112 = Marler (1972), 113 = Mason (1968), 114 = Mason (1976), 115 = McGuire (1974), 116 = Melnick and Pearl (1987), 117 = Michael (1965), 118 = Miller (1974), 119 = Mitani and Rodman (1979), 120 = Miura (1984), 121 = Mloszewki (1983), 122 = Moehlman (1986), 123 = Monfort-Braham (1975), 124 = Mukinya (1973), 125 = Murray (1982a), 126 = Murray (1982b), 127 = Nelson and Mech (1981), 128 = Neyman (1978),129 = Nishida (1979), 130 = Oates (1977), 131 = Oliver et al. 1978, 132=Owens and Owens (1978), 133=Owens and Owens (1979), 134 = Owen-Smith (1972), 135 = Owen-Smith (1984), 136 = Pemberton and Balmford (1987), 137 = Peterson (1977), 138 = Phillips et al. (1973), 139=Pollock (1977), 140=Pollock (1979), 141=Prior (1968), 142=Rasa (1987), 143=Richard (1977), 144=Richard (1987), 145 = Von Richter (1972), 146 = Robbel and Child (1975), 147 = Robinson (1981), 148 = Robinson and Janson (1987), 149 = Robinson et al. (1987), 150 = Rood (1983), 151 = van Roosmalen (1980), 152 = Rosser (1990), 153 = Rubenstein (1981), 154 = Schaller (1967), 155 = Schaller (1972), 156 = Schaller and Cranshaw (1980), 157 = Schaller et al. (1989), 158 = Schenkel (1966), 159 = Schmidt and Gilbert (1978), 160 = Schweinsburg (1971), 161 = Seidensticker et al. (1973), 162 = Servheen (1983), 163 = Simonds (1965), 164 = Smith et al. (1987), 165 = Spinage (1969), 166 = Spinage (1982), 167 = Struhsaker (1967), 168 = Struhsaker and Leland (1987), 169 = Sugiyama (1971), 170 = Sussman (1977), 171 = Tello and Van Gelder (1976), 172 = Terborgh (1983), 173 = Tilson and Henschel (1986), 174 = Verheyen (1955), 175 = Walther (1965), 176 = Walther (1972a), 177 = Walther (1972b), 178 = Walther (1978), 179 = Wirtz (1982), 180 = Woodward (1979), 181 = Wrangham (1977), 182 =Young and Ruff (1982)